



#### **Dimensions**





Wheel Base Overall Length



Overall Width






	Connect Standard	Connect Extended	Extreme Extended	Extreme Extended 4WD
Lighting Package				
Headlamps (MFR) - LED	S	S	S	S
Dual Projection Headlamps - LED	-	-	S	S
DRL (Daytime Running Lights) - LED	S	S	S	S
Positioning Lamps - LED	S	S	S	S
HMSL (High Mounted Stop Lamp) - LED	S	S	S	S
Outside Mirrors Repeaters	S	S	S	S
Taillights - LED	S	S	S	S
Overhead Console Light with Mood Lamp - LED	S	S	S	S
Front & Rear Cargo Lamps - LED	S	S	S	S
Convenience & Entertainment				
DMS (Drive Mode Select)	S	S	S	S
SCC (Smart Cruise Control) with Stop & Go Function	S	S	S	S
Smart Key	S	S	S	S
Power Opening Tailgate	S	S	S	S
Auto Light Sensor	S	S	S	S
Auto Rain Sensor	S	S	S	S
Laminated Glass	S	S	S	S
Acoustic Film Windshield	S	S	S	S
Tilt and Sliding Panoramic Sunroof	-	S	S	S
Solar Windshield & Front Doors' Glass	-	-	S	S
HUD (Heads Up Display)	-	-	S	S
12.3" Infotainment Screen	S	S	S	S
Navigation Function	S	S	S	S
Wireless Charger	S	S	S	S
USB Connecting Port	S	S	S	S
Multifunction Steering Wheel	S	S	S	S
Bluetooth Connectivity	S	S	S	S
Voice Recognition	S	S	S	S
6 Speakers	S	S	-	-
Premium Bose® Speakers	-	-	S	S
ASD (Active Sound Design)	-	-	S	S

غیر متاح (-) أساسی (S) (-) Not Available (S) Standard

# Beyond electric

The new Hyundai IONIQ 6 redefines electric mobility with its aerodynamic streamlined silhouette, cocoon-shaped interior, and future-driven features. It's everything an electric vehicle should be and more.





## Electrified streamliner

Aesthetic and function blend harmoniously in the streamlined silhouette of IONIQ 6.

The single-curved aerodynamic design minimizes air resistance; leading to smooth and dynamic driving.



Parametric Pixel LED Headlamps



20" Alloy Wheels



Hyundai Emblem



Parametric Pixel High-Mounted Stop Lamp (HMSL)

### Mindful cocoon

IONIQ 6's cocoon-shaped interior accommodates a comfortable hideaway with ample space, user-considered architecture and features.



Interactive Pixel LED Lights

The 4-dot interactive pixel on the steering wheel and LED lights on crash pad indicate the car's diverse status (welcome/good-bye, voice recognition, etc).



Thoughtful Storage Spaces



**Bridge-type Center Console** 



**Button-less Slim Door with Ambient Lighting** 

The buttons from the front doors were moved to the center console to provide more room and storage. The dual-color ambient mood lights installed in the upper and lower door trims can be selected from 64 colors or six dual color themes to suit drivers' mood.















# **Driving**

Enjoy the driving performance of the IONIQ 6, designed to satisfy drivers' needs.



EV Performance Tune-Up Mode

Driver can adjust motor power, acceleration sensitivity, steering effort and driveline mode to meet their driving style.



#### Electric Active Sound Design (e-ASD)

The IONIQ 6 enhances driving pleasure by offering spaceship-like virtual driving sounds.




Speed Sync Lighting


Brightness of front cabin lighting shifts from 10% at 30km/h to 100% at 100km/h, providing a dynamic driving experience.

# Technology

The advanced technologies applied to the IONIQ 6 provide a variety of mobility experiences.



Relaxation Comfort Seat (1st row)



#### Intelligent Front-lighting System (IFS)

IFS partial light control function detects approaching vehicles and prevents dazzling effects from the high-beam for other drivers, while securing clear visibility for the driver.

10

## Convenience

Experience IONIQ 6's wide range of convenience features.





Vehicle-to-Load (V2L)

Outdoor Connector (Accessory Part)

V2L is the innovative feature of IONIQ 6 that allows you to plug in electrical devices and appliances into the power outlet from inside or outside of your car. General electric power (230V/120V) is provided inside and outside, and you can use 3.6kVA for 230V power devices and 1.9kVA for 120V power devices.




#### Integrated Display

The 12.3" digital cluster and the 12.3" infotainment touchscreen are integrated into a single screen for a wider view with easy access to all essential information.



Premium BOSE™ Sound System



# **Ecologically responsible**

Inspired by today's eco-conscious consumers, various sustainable materials are applied to the exterior and interior of IONIQ 6.



**Eco-processed leather** 

The leather used for the seats was processed in an eco-friendly manner through the use of flaxseed oil extract.



BIO-TPO crash pad

Eco-friendly fibers from thread extracted from sugar cane are used in the crash pad.



**BIO-paint** 

The dashboard and door trims are coated in a special BIO-paint made with rapeseed flowers and corn extracts.



**BIO-PET yarn headlining** 

The material used for the headliner uses eco-friendly fibers extracted

The carpet and car mats in the IONIQ 6 are made from used fishnets. from sugar cane.



Recycled fisher-net carpet, etc.

# Hyundai SmartSense technology



FCA (Forward Collision-Avoidance Assist)



BSVM (Blind Spot View Monitor) & BCA (Blind-Spot Collision Avoidance Assist) - Rear



LKA (Lane Keeping Assist) Line/ Road-Edge



PCA (Parking Collision Avoidance Assist - Reverse)

18

### **Interior colors**




**Black Interior** 





Dark Gray Interior



### **Exterior colors**





















Gravity Gray(M.) Gold(M.)



	Connect Standard	Connect Extended	Extreme Extended	Extreme Extended 4WD		
Engine						
Туре	PMSM (Permanent Magnet Synchronous Motor)					
Rear Power (kW)	111 168		168	165		
Front Power (kW)	-	-	-	74		
Combined (kW)	111	168	168	239		
Rear Power (HP)	151	229	229	225		
Front Power (HP)	-	-	-	100		
Combined (HP)	151	229	229	325		
Rear Torque (NM)	350	350	350	350		
Front Torque (NM)	-	-	-	255		
Combined (NM)	350	350	350	605		
	Connect Standard	Connect Extended	Extreme Extended	Extreme Extended 4WD		
Battery						
Туре		Lithium Ion				
Capacity (kWh)	53	77.4	77.4	77.4		
Power Output (kW)	173	277	277	277		
Voltage (V)	480	697	697	697		
Weight (kg)	347.5	479.2	479.2	479.2		
Performance						
Max Speed (km/hr.)	185	185	185	185		
0 To 100 (Sec.)	8.8	7.4	7.4	5.1		
Driving Range (km) - Up to	429	614	614	583		
Charging Time (Avg.)						
Quick Charger (50Kw) - AVG.	58m	73m	73m	73m		
Quick Charger (350 Kw) - AVG.	18m	18m	18m	18m		
Safety						
USA - NHTSA (5 Stars)						
	USA - IIHS (TSP+)					
	EU - EURO NCAP (5 Stars)					
		KNCAP (Level 1)				

The company reserves the right to make any modifications from time to time on the available specifications and colors without referring to the customer

Warranty 5 years or 100,000 km, whichever comes first

Warranty booklet terms and conditions apply

<sup>\*\*</sup>Hyundai Smart Sense Package depends some external factors. Example: driving speed, road conditions and surrounding environment.

<sup>•</sup> تحتفظ الشركة بالحق في إجراء أية تعديلات من وقت لأخر علي المواصفات والألوان المتوفرة دون الرجوع للعميل

<sup>•</sup> ضمان ٥ سنين أو ···،··· كيلومُتر أيهما أقرب

<sup>•</sup> تطبق شروط وأحكام كتيب الضمان

<sup>\*\*</sup>أنظمة هيونداي الحديثة للسلامة تعتمد على عوامل مختلفة منها سرعة المركبة، ظروف الطرق والبيئة المحيطة.

	Connect Standard	Connect Extended	Extreme Extended	Extreme Extended 4WD
Interior				
Cloth Seats	S	S	-	-
Leather Seats	-	-	\$	S
Metal Foot Pedals	S	S	S	S
Center Console with 1DIN Storage Area	S	S	S	S
Power Outlet Center Fascia	S	S	S	S
X4 USB Chargers at Center Console	S	S	S	S
SBW (Shift By Wire)	S	S	\$	S
Tilt & Telescopic Steering Wheel	S	S	\$	S
Center Armrest With Cupholders	S	S	S	S
Front Seats Back Pockets	S	S	S	S
Metal Painted Inside Door Handles	S	S	S	S
Leather Steering Wheel	S	S	S	S
Front Sun visors with (Vanity Mirrors, Illumination & Sliding Function)	S	S	S	S
12.3" TFT-LCD Cluster Screen	S	S	S	S
Regen Paddle Shifters	S	S	S	S
V2L (Vehicle to Load) - Inside	S	S	S	S
Auto Dual Zone A/C - Auto Defogger	S	S	S	S
Rear Air Vents	S	S	S	S
(3-Ways) Adjustable Front Headrests	S	S	S	S
(2-Ways) Adjustable Rear Headrests	S	S	S	S
Rear Folding Seats (60:40)	S	S	S	S
Driver - Powered Seat	S	S	S	S
Driver Seat - Lumbar Support	S	S	S	S
Driver & Passenger Seats Height Adjustable	S	S	S	S
Passenger - Powered Seat	S	S	S	S
Passenger Seat - Lumbar Support	S	S	S	S
Driver - Memory Seat Function	-	-	S	S
Driver - Premium Relaxation Sea	-	-	S	S
Passenger - Premium Relaxation Seat	-	-	S	S
Steering Wheel - Heating Function	-	-	S	S
Front Seats - Heated	-	-	S	S
Rear Seats - Heated	-	-	S	S
Front Seats - Ventilated	-	-	S	S

	Connect Standard	Connect Extended	Extreme Extended	Extreme Extended 4WD
Hyundai Smart Sense Package				
LKA (Lane Keeping Assist) Line/ Road-Edge	S	S	S	S
LFA (Lane Following Assist)	S	S	S	S
FCA (Forward Collision-Avoidance Assist)	S	S	S	S
BCA (Blind-Spot Collision Avoidance Assist) - Rear	S	S	S	S
BSVM (Blind Spot View Monitor)	-	-	S	S
PCA (Parking Collision Avoidance Assist - Reverse)	-	-	S	S
Exterior				
18" Alloy Wheels	S	-	-	-
20" Alloy Wheels	-	S	S	S
TMK (Temporary Mobility Kit)	S	S	S	S
O/S Flush Door Handles (Auto)	S	S	S	S
Folding Mirrors	S	S	S	S
Rear Spoiler	S	S	S	S
Aero Wiper's Blades	S	S	S	S
Black Glossy Beltline	S	S	S	S
High Glossy O/S Mirrors	S	S	S	S
Safety				
Driver Airbag	S	S	S	S
Passenger Airbag	S	S	S	S
Front Side Airbags	S	S	S	S
Curtain Airbags	S	S	S	S
ABS (Anti-Lock Braking System)	S	S	S	S
ESP (Electronic Stability Program)	S	S	S	S
HAC (Hill Assist Control)	S	S	S	S
MCB (Multi Collision Braking)	S	S	S	S
ECM (Electrochromic Inside Mirror)	S	S	S	S
TPMS (Tire Pressure Monitoring System)	S	S	S	S
EPB (Electronic Parking Brake)	S	S	S	S
Auto Hold Function	S	S	S	S
Height Adjustable Front Seat Belts	S	S	S	S
ISOFIX Anchor Points	S	S	S	S
				•

(-) Not Available (S) Standard غير متاح (-) أساسي (S)



	Connect Standard	Connect Extended	Extreme Extended	Extreme Extended 4WD
Safety / Security				
Engine Immobilizer	S	S	S	S
Rear Seat Alert	S	S	S	S
Rear Windshield Heaters	S	S	S	S
Outside Mirrors with Heating Function	S	S	S	S
Low Washer Fluid Warning	S	S	S	S
Front Parking Sensors	S	S	S	S
Rear Parking Sensors	S	S	S	S
Side Parking Sensors	-	-	S	S
RVM (Rear View Monitor)	S	S	-	-
SVM (Surround View Monitor)	-	-	S	S

	Connect Standard	Connect Extended	Extreme Extended	Extreme Extended 4WD	
Dimensions					
Length (mm)	4,885				
Width (mm)	1,880				
Height (mm)	1,459				
Wheelbase (mm)	2,950				
Rear Luggage Capacity VDA (L)	401				
Front Luggage Capacity VDA (L)		45		14.5	
Drag Coefficient (CD)		0.21			
Suspension & Steering					
Steering type	MDPS (Motor Driven Power Steering)				
Front and Rear dampers	High Performance				
Drivetrain					
Engine type	PMS	M (Permanent Magne	t Synchronous Motor	 بیر متاح (-)  أساسی	

(-) Not Available (S) Standard